## **SKYSOL2** Frame

## **Order Form and Product Guide**

Customer						T	el				Order	Quote	Date	
Address						Mobi	e			Pro	ject Name			
						Ema	nil			Projec	ct Location			
1	2	3	4	5	6	7	8	9	11	12	1	13	14	15

1	2	3	4	5	6	7	•	8	9	11	12	13	14	15
Blind	Window Location	Blind or Recess	Frame Details	Blind Type <sup>2</sup>	Incline	Overall Frame See tab		Hardware Colour	First Fabric	Blind Format	Second Fabric	Manual Handle Options	Powered options 5,6	Qty
					9090	Width (X)	Drop (Y)							
		Blind	Orientation	AO (0°) Powered only				Beige		Single ended Full Travel	N/A	Clear (for control rod)	Motor Wire exit point Left Right Centre	
		Recess 1	Standard	AB (0° - 30°)				White				Rod Length (mm)		4
			Reversed	DB (30° - 60°)				Graphite		Single ended Full Travel <sup>3</sup> Both fabrics stack same end	Fabric code	Qty	Control	
				, ,						Both labiles stack same cha		Webbing	Switch constant	
1			Colour	PB (60° - 90°)						Double ended Full Travel		OA Articulating	Switch	
			Beige							Fabrics stack at each end		OA Fixed Handle	Radio	
			White									Plastic <sup>4</sup> Metal Nickel		
												Metal Chrome		
		Blind	Orientation	AO (0°) Powered only				Beige		Single ended Full Travel	N/A	Clear (for control rod)	Motor Wire exit point	
		Recess 1	Standard	AB (0° - 30°)			White	White		Single ended Full Travel	N/A	Rod Length (mm)	Left Right Centre	
			Reversed					Graphite		Single ended Full Travel <sup>3</sup>	Fabric code	Qty	Control	
_				DB (30° - 60°)						Both fabrics stack same end		Webbing	Switch constant	
2			Colour	PB (60° - 90°)						Double ended Full Travel		OA Articulating	Switch	
			Beige							Fabrics stack at each end		OA Fixed Handle	Radio	
			White									Plastic <sup>4</sup>		
												Metal Nickel		
1 1						1						Metal Chrome		

- 1. When Recessed dimension is given, 4 mm is deducted from the width and drop to allow for clearance in the recess.
- 2. AO Blind type can only be powered when in a frame, all other blind types can be manual or powered.
- 3. This is the Day/Night option, i.e both fabrics stack at the same end.
- 4. Colour matched to the hardware.
- 5. Please fill in a Powered Accessories Order Form.
- 6. For blinds with two fabrics you will need to specify a Day/Night Controller on the Powered Accessories Custom order form. Larger widths can be accommodated depending on fabric and drop, visible support cords can be added and additional fixings on frames 1m wide my be required.

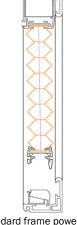


## Maximums & minimums With Guide Wires

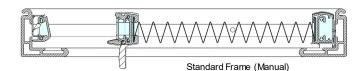
	Widt	:h (X)	Drop (Y)			
	Min	Max	Min	Max		
Manual	1400mm	2500mm	200mm	2500mm		
Powered	[55 <sup>1/8</sup> "]	[98 <sup>7/16</sup> "]	[7 7/8"]	[98 <sup>7/16</sup> "]		

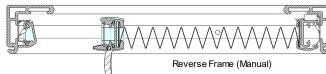
## **Without Guide Wires**

		Drop (Y)				
	Mir	า				
	Single or Day Night		Max	Min	Max	
Manual	128mm 5 <sup>1/16</sup> "]	128mm 5 <sup>1/16</sup> "]	2500mm	200mm	2500mm	
Powered	478mm 628mm [18 <sup>13/16</sup> "] [24 <sup>3/4</sup> "]		[98 7/16"]	[7 7/8"]	98 <sup>7/16</sup> "]	



Standard frame powered **AO types only** (see note 2) vertical mounting only.





Votes			

**♦** DOMETIC